



The picoline® is in its element here

Food dyes

Pharma

Specialty chemicals

Agrochemicals

Cosmetics

Pharmaceur

Toner

Inhalers

Dental ceramics

Electronic materials

Pigments

Metals

Performance Polymers

These mini machines are employed in research institutes as well as in the R&D departments of companies active in the fields of foodstuffs, pharmaceuticals, chemicals, plastics, ceramics, batteries, nanotechnology, functional materials as well as everywhere mini batches of powder need to be processed.



Start out small and hit it really big



The course of the later production process is set as early as in the R&D phase. R&D laboratories therefore need technologies which can be scaled up at a later date to production equipment. In this way, costly misdevelopments of processes that cannot be scaled up to a production machine can be prevented. It is therefore all-important to have suitable machines available in the R&D laboratory right from the start.

Utilise every single gram The trend these days is more and more towards extremely expensive materials, e.g. in the fields of nanotechnology, pharmaceuticals and specialty chemicals, meaning that researchers often only have very small amounts of material to work with. And quite frequently, hundreds of product samples with minor variations are tested – leading to a further reduction of the amount of material available for each product variant.

The right process right from the start With development of the picoline[®], very small machines are now also available for batches of under 1 gram up to several hundred grams. The series includes 9 function modules for fine milling, classifying or mixing powders and suspensions and for wet milling and for dispersing suspensions. And because these modules are derived from the established product lines of our own production systems, the user can rest assured that there will be no problems in scaling up a process developed with a picoline[®] machine to a production scale.

THE UNIQUE, MODULAR CONCEPT FOR R&D

A machine from the picoline comprises three components which are combined with each other







THE PLATFORM

The platform is available in 4 different designs. The motors are connected up to the platform. The fully equipped platform has a universal adapter and includes the necessary electric and mechanical components for all function modules. This version allows you to keep all your options open and further modules can be purchased and connected up at a later date without problem. In the case of the partially equipped platforms, they can be returned to us later for retrofitting.

THE FUNCTION MODULES

The modules contain all the processing-technological functional units for the respective variant of picoline[®] such as classifier head, housing parts, grinding elements, motor adapter, etc. All function modules can be installed interchangeably on the same platform.

Dry milling and classifying For dry milling and classifying, either 1 or 2 identical high-speed motors are used dependent on the function module (except for the pico*nizer*).

Wet milling The wet mill uses a slower-speed motor with a high torque. The drive controller for the motor is integrated into the platform.

Mixing and particle design The batch mixer and the high-energy mixer for particle design both use the same slow-speed motor with high torque. The drive controller for the motor is integrated into the platform.

THE (OPTIONAL) ACCESSORIES

Dependent on the operating mode (continuous, batch) and the batch size, there are numerous peripheral units optionally available such as agitator vessels, metering units, product collectors, external fans or sealing liquid units which are laid out to suit your application.







A stable platform...

PLATFORM FEATURES

The platform consists of a housing in an ergonomic table-top design laid out to accommodate the picoline[®] function modules. The compact dimensions permit installation inside a laboratory fume hood. The platform surface is made of brushed stainless steel that is perfect for quick and easy cleaning.

Not only is the standardised controller for all picoline[®] function modules housed in

a space-saving way but, dependent on the individual platform variant, also all electric and mechanical components necessary for operation of the respective function module.

The media is supplied via an adapter, meaning that no tubes are necessary. The adapter is laid out for connection of all function modules. The advantage is that other modules can be added as and when desired.

Plattform	High Speed Drive	High Torque Drive	Pump	
P1	2	1	1	
P2	2	0	0	
P3	1	0	0	
P4	0	1	1	

EQUIPMENT DETAILS

- Touch panel
- Microprocessor, CAN bus, I/O ports, power pack
- Mains switch, connection cable, 3 USB connections, 2 connectors
- Pivoted media supply adapter to permit attachment of the respective machine to the platform (tiltable for picoliq[®] and picobond[®])

TECHNICAL SPECIFICATIONS

Dimensions (without function module and accessories):

L 893 mm x W 616 mm x H 488 mm Weight dependent on equipment: approx. 80 kg



Platform without function module: the basis of all variants

...and powerful software

COMFORTABLE SOFTWARE

The system is controlled by means of a touch panel with integrated microprocessor housed in the platform.

Once the user selects the respective function module, the stored control logic is automatically activated.

Operating data, settings, system flowcharts and trend curves can be visualised on different display levels.

Every platform has a LAN interface for printer, remote control and for the connection to LIMS systems. The export of csv data files to USB memory sticks is also possible.





Selection of function module



Operating data/system flowchart



Trend curves

A wide range of possibilities at your fingertips...

OVERVIEW OF FUNCTION MODULES

The picoline[®] series includes function modules for fine milling, classifying or mixing powders and suspensions as well as for wet milling and dispersing suspensions.

The designation in brackets denotes the product line of production machines from Hosokawa's regular product range.



Pico classifier head with housing and classifying wheel for combination with the following modules:







Picojet[®] module Fluidised bed opposed jet mill (AFG)

Top section with classifier head, bottom section with grinding chamber and nozzles

Picosplit[®] module Ultrafine classifier (ATP)

Top section with classifier head, bottom section with coarse material classifier Picozirk® module Classifier mill (ZPS)

Top section with classifier head, bottom section with impact mill

Overview of possible combinations of platforms + function modules General: drive controller for 1 – 2 high-speed motors and 1 high-torque motor

- P1 Complete equipment for dry and wet milling: 2 high-speed motors, 1 high-torque motor, with drive control (FI), valve blocks for air and water, switch-over valve dry / wet, integrated hose pump for wet milling
- P2 Partial equipment for dry milling: 2 high-speed motors with drive control (FI) and valve block for air
- P3 Partial equipment for dry milling: 1 high-speed motor with drive control (FI) and valve block for air
- Partial equipment for wet milling and mixing: 1 high-torque motor with drive control (FI) and valve blocks for air and water, integrated hose pump for wet milling

Also available without platform as a stand-alone version

Housing with grinding elements for combination with the add-on module





+ add-on module



Picoplex® module Fine impact mill (UPZ) with grinding element

Pico*liq*® module

of different sizes

Wet agitated media mill (AHM)

in designs with grinding chambers









with the mechanofusion variant (AMS)



Picomix[®] module Pico*nizer*® module Batch mixer (Cyclomix) Spiral jet mill (AS)


Pico <i>bond</i> ® module
High-energy mixer for particle design (NOB)
with the mechanofusion variant (AMS)

piconizer MOTOTAMA ANDMI	pico jet	picosplit NOSORAMA ALPON	picozirk HOSOKAWA ALPINE	рісо plex	DICO CROSS NOSOCKWA ALIFOR	picoliq HOSOKAWA ALIFORE	picc bond HOSONAMA ALPEN	DICC MIX HOSOKAWA RECRON B.V.
	☑	Ø				Ø	Ø	Ø
							V	Ø
*								*



Ultrafine Classifier

For the ultrafine classification of fine powders in the separation range 2 μm – 120 μm . separation range.



Technical specifications

Classifying wheel diameter: 20 mm Classifier speed: max. 60,0 Total air flow rate: 20 Nm³/h

Throughput in

ontinuous operation: max. 1 k lax. feed size 100 µm

Variant

- Wear-protected design



Features

- Operation with compressed air and/or inert gas
- High precision of cut
- Continuous operating mode
- Collection bin for coarse material
- Classifying wheel gap and motor bearing rinsed with gas
- Classifying wheel gap easy to adjust
- Grinding and rinsing air supplied through the platform adapter (no tubes)

Principle of operation

The picosplit[®] is an ultrafine classifier for the classification of dry powders by particle size. Classification is based on the centrifugal counterflow principle in a high-speed deflectorwheel classifier. The powder is metered into the classifying chamber and is transported to the classifying wheel by the air flow.

Fine particles pass through the wheel, are discharged entrained in the air and are collected in a filter. Coarse particles are rejected by the classifying wheel and are discharged into a collection bin. The classifying air is supplied to the housing bottom section via a vane ring; this serves to re-disperse the rejected coarse material and to increase the classifier's precision of cut. The cut point is set by varying the gas flow rate and the classifier speed.



Classifier Mill

For impact milling with integrated classification of materials with a Mohs' hardness up to 3.5. Produces powders with a steep particle size distribution and narrow size range in the fineness range 8 μ m – 120 μ m.





Technical specifications

Grinding disc diameter: 40 mm

Classifying wheel diameter: 20 mm

Mill speed: max. 60,000 rpm

Classifier speed: max. 60,000 rpm

Total air flow rate: 20 Nm³/h

Variant

Max. feed size

- Wear-protected design

Features

- Operation with compressed air and/or inert gas
- Continuous operating mode
- Cool and low-intensity milling
- Steep particle size distribution curves
- Sharp and easily adjustable cut point
- Collection bin for coarse material
- Plate beater rotor with grinding track
- Classifying wheel gap and motor bearing rinsed with gas
- Classifying wheel gap easy to adjust
- Grinding and rinsing air supplied through the platform adapter

Principle of operation

The picozirk® is a mechanical impact mill with integrated classifier for the dry fine milling of soft to medium-hard materials with a steep particle size distribution. Milling is conducted with a high-speed disc equipped with grinding elements. The feed material is metered into the grinding chamber and is accelerated by the rotor. Comminution is the result of particles impacting against the grinding elements of the rotor and against the grinding track.

The grinding air flows from below through the gap between rotor and grinding track and then through the classifying wheel arranged in the mill head. The classifying effect of the classifying wheel allows fine particles to exit the mill entrained in the air, after which they are collected in a filter. Coarser particles fall back onto the rotor and are comminuted further until such time as they have reached the desired fineness. The end-product fineness is set by adjusting the speed of the rotor and of the classifying wheel as well as the gas flow rate.



Fluidised Bed Opposed Jet Mill

For the contamination-free ultrafine comminution with integrated classification of materials with a Mohs' hardness of up to 10. The mill produces powders with a steep particle size distribution and sharp top cut in the fineness range 2 μ m – 120 μ m.



Technical specifications

Grinding chamber diameter: 40 mm

Classifying wheel diameter: 20 mm

Classifier speed: max. 60,000 rp

Total air flow rate: 20 Nm³/h

Milling air pressure: 2 - 6.5 bar (g)

Throughput in

continuous operation: max. 1 kg/h

Minimum batch size

500 μm

Variant

Max. feed size:

- Wear-protected design



Features

- Operation with compressed air and/or inert gas
- Either batch or continuous operation
- Material feed from above at the classifier head
- Horizontal nozzle arrangement, nozzles integrated into the housing insert
- 3D nozzle arrangement, nozzles integrated into the housing insert
- Mill and classifier housing easy to separate by means of a clamp connection
- Classifying wheel gap and motor bearing rinsed with gas
- Classifying wheel gap easy to adjust
- Grinding and rinsing air supplied through the platform adapter (no tubes)

Principle of operation

The picojet® is a fluidised bed opposed jet mill with integrated classifier for the contamination-free dry ultrafine milling of soft to hard materials. The design and principle of operation are almost identical with that of Alpine's AFG product line of fluidised bed opposed jet mills. The grinding energy in the form of highly accelerated air jets enters the mill via several nozzles. The feed material is dosed into the grinding chamber and is fluidised by the air jets. The particles are accelerated in the air jets which intersect at the focal point.

Comminution is a result of the particles impacting in the focal point and of shear flows in the peripheral zone of the air jets. The grinding air then flows through the classifying wheel located in the mill head and the product is classified. Fine particles exit the mill through the classifying wheel entrained in the air and are collected in a filter. Coarser particles fall back into the fluidised bed and are comminuted further until they have reached the desired fineness. The fineness is set as a function of the air flow rate, the grinding air pressure and the classifying wheel speed.



Spiral Jet Mill

For the micronisation of dry and relatively soft materials with a Mohs' hardness of up to 3.

Produces powders in the fineness range 5 μm – 40 μm .



Technical specifications

Grinding chamber diameter:
Grinding air flow rate:
Propellant air flow rate:
Grinding air pressure:
Propellant air pressure:
Throughput:
Max.feed size:

33 mm

max. 4 Nm³/h

2 - 6.5 bar (g)

approx. 0.5 - 5 g/m

Variants

- piconizer® for installation in the platform
- pico*nizer*® as a functional stand-alone
- variant without platform
- Wear-protected design





Features

- Optimal grinding chamber geometry
- Cover with integrated static classifier and integrated nozzle ring
- Nozzle ring with no dead spaces
- Mill housing with integrated injector assembly for material feed
- Cover and housing connected by a clamp connection
- Filter with housing, product collection bin and membrane filter hose
- Grinding and propellant air supply via the platform adapter

Principle of operation

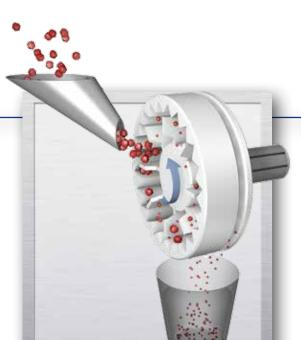
The piconizer[®] is a spiral jet mill for the dry milling of soft to medium-hard materials. The design and principle of operation are largely identical with that of Alpine's Aeroplex spiral jet mill AS product line. A number of gas nozzles generate a high-speed air vortex. The feed material is fed into the disc-shaped grinding chamber via an injector assembly.

Comminution is a result of particle collisions brought about by the speed gradients in the air flow. The grinding gas exits the mill through a dip pipe located in the centre of the grinding chamber. The free vortex generates a classifying effect so that only fine particles can exit the mill through the dip pipe and be collected in a filter. Coarser particles remain in the grinding chamber until such time as they have reached the desired fineness. The degree of micronisation can be adjusted by varying the grinding gas flow rate, the grinding gas pressure and the throughput.



Fine Impact Mill

For end-product fineness values of $50 \mu m - 500 \mu m$, dependent on whether equipped with pin discs or plate beaters.



Technical specifications

Rotor diameter: 40 mm

Speed: max. 60,000 rpm

Max. feed size: Pin disc grinding unit 500 μm

Variants

- with nin disc rotor
- with plate beater rotor and grinding track









Features

- Continuous operation
- Collection bin for the end product
- Filter element as an air vent
- Rinsing air supply via the platform adapter (no tubes)

Principle of operation

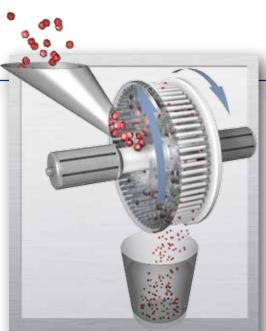
The picoplex® is a mechanical impact mill for the dry milling of soft to medium-hard materials. The design and principle of operation are largely identical with that of Alpine's UPZ Ultraplex fine impact mill product line. The feed material is metered into the centre of the rotor equipped with grinding elements and is comminuted as a result of impacting against the rotor and stator elements.

After being processed in the grinding zone, the product enters the mill housing before exiting the mill by gravity. The rotation generates an air flow from which the product is extracted in a filter. Different grinding elements can be used, e.g. rotor/stator discs with axial pins or a plate beater rotor with profiled grinding track or sieve. The fineness of the end product is set as a function of the rotor speed and the feed rate.



High-Speed Impact Mill

The contra-rotating pin mill with 2 driven pin discs. It produces high powder fineness values in the range $10~\mu m - 500~\mu m$.



Technical specifications

Rotor diameter:
Pin disc speed:
Counter-rotating disc speed
Throughput:
Max. feed size:

40 mm max. 60,000 rpm max. 60,000 rpm max. 1 kg/h 500 um

Features

- Continuous operation
- Pin disc rotor with contra-rotating pin disc
- Motor bearing rinsed with gas
- Collection bin for the end product
- Filter element as an air vent
- Rinsing air supply via the platform adapter (no tubes)



Principle of operation

The picocross® is a 2-rotor contra-rotating impact mill designed for the dry milling of soft to medium-hard materials. The mill is created by equipping the picoplex® with a second driven pin disc. The design and principle of operation are largely identical with that of Alpine's Contraplex impact mill C product line. The feed material is dosed into the centre of two contra-rotating pin discs and is comminuted by impacting against the grinding pins.

The high shear speed of the contra-rotating discs permits a particularly intensive stressing of the particles. After being processed in the grinding zone, the product enters the mill housing before exiting the mill by gravity. The rotation generates an air flow from which the product is extracted in a filter. The fineness of the end product is set by varying the speed of the two rotors and the feed rate.



Wet Agitated Media Mill

For the wet processing of small to mini product batches and fineness values down to the submicron and nano-range.



Technical specifications

Grinding chamber volume: 12 ml

....

iiii drive: 630 W

Product batches: approx. 0.5 - 500 (

Variants

- For grinding chamber volumes of 25 ml or 90 ml (convertible)
- Grinding chamber cover for batch or continuous mode
- Grinding elements made of different materials for contamination-free milling
- Separating element for grinding beads from 0.05 mm to 1 mm in size



Features

- The grinding beads are prevented from exiting the mill by means of a dynamic separating system
- Product-contact components made of PU, stainless steel, ceramic or polyethylene
- Grinding chamber can be cooled
- Grinding beads ranging from 0.05 to 1.0 mm in size can be employed
- Mill can be tilted for easy filling and emptying
- Shaft sealing by means of a mechanical seal, double shaft lip seal and rinsing connections (for connection to the on-site water supply)
- Measuring devices for product temperature, sealing liquid pressure, mill speed, motor output and torque
- Filling, venting and sampling via hollow needles in batch mode

Principle of operation

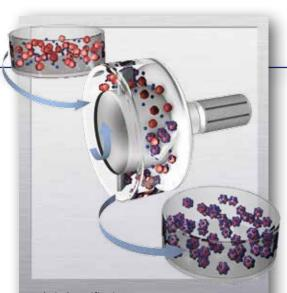
The picoliq[®] is an agitated media mill for the continuous or batchwise wet milling of particles in liquids. The design and principle of operation are largely identical with that of Alpine's AHM product line. The grinding chamber of the mill is usually filled with ceramic beads which are set into motion by a rotating agitator. The feed material is suspended in a liquid and is filled into and discharged from the grinding chamber by a pump.

The particles are stressed between the grinding beads by impact and friction and are thus comminuted. In continuous mode, the suspension exits the mill after passing through the grinding zone, whereby a separating element in the form of a screen retains the grinding beads in the mill. The mill settings are made by varying the rotor speed, the amount of grinding beads and the suspension flow rate as well as in addition the size of the grinding beads.



High-Energy Mixer

Dry process for the production of functionalised particles (particle design) and high-precision mixtures.



Technical specifications

Process chamber volumes: 190/220 ml

Speed: max. 10,000 / 7300 rp

Rotor drive: 630 W

Product batch: max. approx. 20 o

Variants

- Mechanofusion rotor with stator cover
- Inclined-paddle agitator for contamination-free
- Wear-protected design



Principle of operation

The picobond[®] is a mixing reactor designed to give a functional design to dry particles using a mechanochemical process. The design and principle of operation are almost identical to that of the Alpine Nobilta product line. A high-speed agitator is located in a reactor vessel which strongly compresses a powder mixture for a brief period of time, at the same time stressing it through shearing action. The pressure is then relieved and the powder re-mixed. In batch mode, this process is repeated many times during the residence time of the material in the machine. The product is then emptied out of the machine through an outlet port.

As a result of the high stressing intensity, mechanochemical reactions occur on the surface of the particles. The particles are brought into contact with each other in such a way that stable coatings, compound particles or changes to the particle shape come into being. The process parameters are set as a function of the rotor speed and the reaction time.

Features

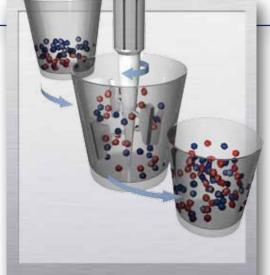
- Batch mode
- Process chamber can be cooled
- Can be rinsed with inert gas
- Machine can be tilted to allow filling and emptying
- Measuring devices for product temperature, rotor speed and motor output
- 2 rotor variants: Nobilta (NOB) or mechanofusion (AMS)



Batch Mixer

Intensive mixer with an effective volume of 20 ml – 100 ml.





Technical specifications

Effective volume: 20 - 100 ml

Speed: max. 6,000 rpm

Mixer drive: 630 W

Variants

- pico*mix®* for installation in the platforn - pico*mix®* as a stand-alone variant
- for contamination-free processing

Features

- Batch mode
- Process chamber can be cooled
- Shaft sealing with rinsed shaft lip seal
- Measuring devices for product temperature, rotor speed and motor output

Principle of operation

The $picomix^{®}$ is a high-performance batch mixer for dry powders. The rotating mixing element is arranged in a conical agitator vessel.

As a result of the special geometry of the mixing element and the high shear speed, an intensive but homogeneous and fast blending of the powder components takes place.

After filling the powder components into the agitator vessel, the machine is then closed.

Once the mixing process is complete, the vessel is removed from the machine and the mixture is emptied out. The mixing efficiency is a function of the rotor speed, the mixing time and the degree of filling.



System Accessories

OVERVIEW OF SYSTEM ACCESSORIES

Numerous optional accessories are available to match the selection criteria which are laid out to suit the individual application.

Dry processing

- Micro metering screw PMD for continuous product feed. Throughput range approx.
 5 - 100 ml/min
- Mini-batch metering unit
- Small filter with housing for picosplit[®], picojet[®], picozirk[®]; for direct connection to the classifier head
- Collection bin with threaded screw and cover made of glass or plastic, different sizes available 30 - 500 ml
- Injector assembly for product feed in pressure mode. Feed section to permit charging the product into the flow of air entering the mill
- Auxiliary filter, generously dimensioned for continuous operation, filtering surface dependent on design
- Suction fan for operation under negative pressure

Wet processing

- Hose pump for continuous wet milling integrated into the platform, flow rate 50 - 500 ml/min
- Agitator vessel for free-flowing suspensions, can be cooled. Effective volume 0.5 I with propeller agitator
- External sealing liquid unit for the mechanical seal of picolig[®]

SELECTION CRITERIA

- Processing of dry powders or free-flowing suspensions
- Contamination-free milling
- Operation with compressed air or with inert gas
- Continuous or batch operation
- Batch size and/or throughput rate
- Manual or mechanical product feed
- Operation in pressure or suction mode



picoline® – from the idea to the system

THE OBJECTIVE

The aim is to offer end-to-end particle process technology - from the development at a very early stage through laboratory and pilot scale right up to the production process. And to process product batches upwards of 1 g with as little loss as possible. The mini machines should have as much similarity as possible in both design and process technology to the existing production machines. This all sums up to an enormous challenge for the creativity of our engineers.

Every development process generates new insights and ideas. During its more than 100-year company history, Hosokawa Alpine engineers have repeatedly tested and overcome limits and in doing so, have set new standards - regardless of whether we are talking about powder fineness values, throughput rates or energy efficiency.



THE DEVELOPMENT

It was clear right from the beginning that a simple miniaturisation of the machine components was not going to be an adequate solution. This is why every single process was scrutinised and then optimised for the mini machines. During the detailed design stage under application of rapid prototyping, the product line was continually refined and new manufacturing sequences were defined. The platform is almost as important as the function modules themselves, for besides the complete supply engineering, it also has an intelligent control unit and offers maximum operating comfort and safety.

Product ergonomics




THE RESULT

The result is the picoline, a product line of mini machines with an unmistakable, specific product language. Choose from 1 central platform, 5 processes and 9 picoline machines - they all open up completely new perspectives for researchers and developers.




The product line was then subjected to exhaustive tests and was made fit for practical operation during numerous tests with representative products. After that, the successful tests carried out in the laboratory were validated.











Alpine's company portfolio...

CONSULTING SERVICES

Problem specification, exploration of different technical solutions, product-specific processes, consideration of safety aspects, different system concepts, e.g. pressure-shock-proof, inert-gas mode, CIP/SIP, etc.

TRIALS

Milling and classifying trials, laboratory analyses, determination of energy requirements and production costs, manufacture of product samples, rental systems.

ENGINEERING

Initial design stage: concept studies, basic engineering, flowcharts, installation planning, safety concepts, e.g. ATEX, project documentation.

Detailed engineering: P&I diagrams, calculation and layout, specification of components, design, programming and networking of visualisation systems; structural steel engineering with static analysis; planning the piping and ductwork; official acceptance of subcontractor work.

DOCUMENTATION

- Operating instructions, operating manuals
- "As built" documentation
- Software documentation
- Documentation as per 21 CFR Part 11 for the pharmaceuticals industry
- CE certification

PROCESS AUTOMATION

Control cabinets, conventional control units (PlexWire), process control with PLC, visualisation, process data archiving, logic diagrams, teleservice connection for remote maintenance.

PRODUCTION

Our production department comprises a sheet metal and structural steel engineering shop to permit the manufacture of complex and also pressure-shock-proof subassemblies, as well as a machine shop with an extremely wide range of equipment and production machines.

In 2007/2008, two new production halls were built on the company grounds to accommodate our production and assembly shops as well as our apprentice training shop.

ASSEMBLY

- Assembly of complicated subassemblies and machines of different design and dimensions
- Test runs, preliminary acceptance procedures by our customers (FAT)

ENGINEERING PLANNING & SUPERVISION

- Project coordination
- Installation and assembly of complete systems on the customer's premises by competent field service erection engineers - anywhere in the world
- On-site supervision

COMMISSIONING

 Commissioning, training, test run, system hand-over (SAT)

TOLL PROCESSING

Our subsidiary Hosokawa Micron Powders GmbH in Cologne offers a wide range of toll processing and secondary packaging services.

For further details see:

www.hosokawamicron.de

...and a promise of quality



HOSOKAWA ALPINE Aktiengesellschaft, Augsburg, Germany

A high-quality product calls for competence in development, design, manufacture and assembly. And this competence in turn stems from the training, know-how, experience and motivation of the company staff. The environment of the company headquarters in Augsburg has always fulfilled these requirements in the best possible way. It is here that we find the dedicated and excellently trained staff who make a big contribution to the company, the products and to the business success of our customers. For this reason and in the tradition of our own self-imposed commitment to high quality, we will continue to lay store by Germany as a business location. The logo on our letterheaded company stationery with the message ENGINEERED, MANUFACTURED AND ASSEMBLED in GERMANY underlines this commitment.



HOSOKAWA ALPINE Aktiengesellschaft P.O. Box 10 11 51 86001 Augsburg GERMANY

Address for visitors and deliveries:
Peter-Dörfler-Strasse 13 – 25
86199 Augsburg
GERMANY

Tel.: + 49 821 5906-0
Fax: + 49 821 5906-101
E-mail: mail@alpine.hosokawa.com

www.hosokawa.com

www.alpinehosokawa.com

Subject to change without notice. All data in this brochure are purely informative and without guarantee as to correctness. Authoritive for orders are our quotations.



HOSOKAWA ALPINE Aktiengesellschaft

Hosokawa Alpine is a member of the Hosokawa Micron Group, a high-performance manufacturer of systems for powder and particle processing, systems for the confectionery industry as well as plastics processing machines and systems. The group is known and reputed the world over for its power of innovation, constant product care and market-oriented R&D. The most important group resources are R&D, engineering and manufacturing as well as customer service in all global markets.